

The One Source Real Estate Marketplace

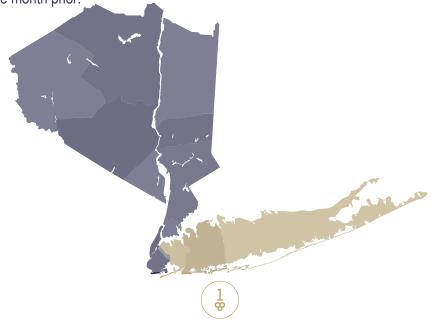
(Including Nassau, Suffolk, Queens)

December 2023

Long Island including Nassau, Queens, and Suffolk Counties, reported a residential closed median sale price of \$650,000 in December 2023, which represents an increase of 8.30% as compared to the prior year's reported figure of \$600,000. There were 2,419 closed residential sales transactions and 2,138 pending transactions reported in December, following 2,540 closed and 2,434 pending transactions reported the month prior.

The OneKey MLS Regional Area reported a closed median sale price of \$625,000 in December 2023, representing an increase of 9.70% as compared to the reported \$570,000 in December 2022. Across the regional coverage area, there were 3,746 closed residential transactions and 3,348 pending transactions, following 3,909 closed and 3,799 pending

transactions reported the month prior.



Closed Median Sale Price	2
Pending Median Sale Price	3
Closed Transactions	4
Pending Transactions	5

*Note that Condo Sales reflected in the bar graphs include listings with HOA fees.

Long Island, best known for its many public and private parks and beaches, is a unique and energetic landscape, with diverse housing opportunities, bustling industry, and close proximity to NYC. Small boutiques thrive in walkable villages, while the modern conveniences of suburban life are found throughout Suffolk, Nassau and Queens counties for all to enjoy.



Sold Property Median Price for:

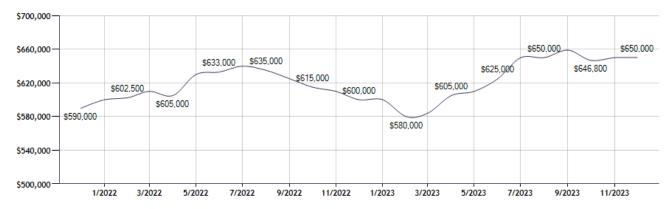
Location: Suffolk (County) & Nassau (County) & Queens (County)



Residential, Condo, Co-op Properties

Month	Current Year	Prior Year	% Change
Dec-2023	\$650,000	\$600,000	8.3
Nov-2023	\$650,000	\$610,000	6.6
Oct-2023	\$646,800	\$615,000	5.2
Sep-2023	\$659,000	\$625,000	5.4
Aug-2023	\$650,000	\$635,000	2.4
Jul-2023	\$650,000	\$640,000	1.6
Jun-2023	\$625,000	\$633,000	-1.3
May-2023	\$610,000	\$630,000	-3.2
Apr-2023	\$605,000	\$605,000	0.0
Mar-2023	\$584,000	\$610,000	-4.3
Feb-2023	\$580,000	\$602,500	-3.7
Jan-2023	\$600,000	\$600,000	0.0

Sold Property Median Price for: Location: Suffolk (County) & Nassau (County) & Queens (County) (Last 24 Months - Residential, Condo, Co-op Properties)





Pending Sales Median Price for:

Location: Suffolk (County) & Nassau (County) & Queens (County)



Residential, Condo, Co-op Properties

Month	Current Year	Prior Year	% Change
Dec-2023	\$640,000	\$579,000	10.5
Nov-2023	\$632,500	\$595,000	6.3
Oct-2023	\$647,750	\$600,000	8.0
Sep-2023	\$650,000	\$618,450	5.1
Aug-2023	\$648,500	\$605,000	7.2
Jul-2023	\$655,000	\$625,000	4.8
Jun-2023	\$650,000	\$630,000	3.2
May-2023	\$645,000	\$636,500	1.3
Apr-2023	\$626,000	\$640,750	-2.3
Mar-2023	\$620,000	\$630,000	-1.6
Feb-2023	\$600,000	\$625,000	-4.0
Jan-2023	\$569,450	\$604,000	-5.7

Pending Sales Median Price for: Location: Suffolk (County) & Nassau (County) & Queens (County) (Last 24 Months - Residential, Condo, Co-op Properties)





Sold Property Counts for:

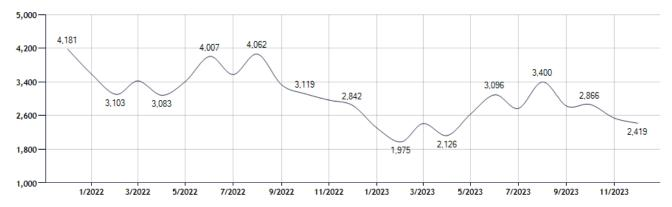
Location: Suffolk (County) & Nassau (County) & Queens (County)



Residential, Condo, Co-op Properties

Month	Current Year	Prior Year	% Change
Dec-2023	2,419	2,842	-14.9
Nov-2023	2,540	2,967	-14.4
Oct-2023	2,866	3,119	-8.1
Sep-2023	2,825	3,331	-15.2
Aug-2023	3,400	4,062	-16.3
Jul-2023	2,770	3,575	-22.5
Jun-2023	3,096	4,007	-22.7
May-2023	2,640	3,414	-22.7
Apr-2023	2,126	3,083	-31.0
Mar-2023	2,412	3,425	-29.6
Feb-2023	1,975	3,103	-36.4
Jan-2023	2,306	3,581	-35.6

Sold Property Counts for: Location: Suffolk (County) & Nassau (County) & Queens (County) (Last 24 Months - Residential, Condo, Co-op Properties)





Pending Sales Counts for:

Location: Suffolk (County) & Nassau (County) & Queens (County)



Residential, Condo, Co-op Properties

Month	Current Year	Prior Year	% Change
Dec-2023	2,138	2,057	3.9
Nov-2023	2,434	2,388	1.9
Oct-2023	2,815	2,637	6.8
Sep-2023	2,576	2,837	-9.2
Aug-2023	3,047	3,516	-13.3
Jul-2023	2,789	3,135	-11.0
Jun-2023	3,278	3,554	-7.8
May-2023	3,237	3,570	-9.3
Apr-2023	2,859	3,718	-23.1
Mar-2023	3,249	4,017	-19.1
Feb-2023	2,480	3,061	-19.0
Jan-2023	1,990	2,558	-22.2

Pending Sales Counts for: Location: Suffolk (County) & Nassau (County) & Queens (County) (Last 24 Months - Residential, Condo, Co-op Properties)

